

Uploaded to VFC Website ~ October 2012 ~

This Document has been provided to you courtesy of Veterans-For-Change!

Feel free to pass to any veteran who might be able to use this information!

For thousands more files like this and hundreds of links to useful information, and hundreds of "Frequently Asked Questions, please go to:

Veterans-For-Change

Veterans-For-Change is a 501(c)(3) Non-Profit Corporation Tax ID #27-3820181

If Veteran's don't help Veteran's, who will?

We appreciate all donations to continue to provide information and services to Veterans and their families.

https://www.paypal.com/cgi-bin/webscr?cmd=_s-xclick&hosted_button_id=WGT2M5UTB9A78

Note:

VFC is not liable for source information in this document, it is merely provided as a courtesy to our members.

item 10 Number	01885			
Author				
Corporate Autior				
Report/Article Title	Australian	Veterans	Scientific Advisor Horbicide Studi & 4th March 19	es, 3rd Meeting to
Journal/Book Title				
Year	1981			
Month/Bay	February 2	6		
Coler	ļ			
Number of Images	64			
Bescripton Notes				

_

26th February, 1981

SUBMISSION TO THE SCIENTIFIC ADVISORY COMMITTEE

AUSTRALIAN VETERANS HERBICIDE STUDIES

3rd Meeting to be held in Sydney 3 & 4th March 1981

SECTIONS:

1. Pilot Study Proposal

2. Progress Report on Exposure Estimation

3. Revised Plans and Estimates for the Study

₁)

			•
•	SE	<u>ו אסודכ 1</u>	
4	·(.)	PILOT STUDY PROPOSAL	
			Page
	1.	AUSTRALIAN VETERANS HERBICIDE STUDIES	1 *
-	•	1.1 Background	•
		1.2 Postulated effects of herbicides	•
•	2.	AIMS AND OBJECTIVES OF THE PILOT STUDY	7
•••		2.1 General Aims	
t .		2.2 Specific Objectives	• •
	3.	RESEARCH PLAN	8
	4.	METHODS OF DATA COLLECTION TO BE TESTED FOR THE FAMILY SURVEY	13
		4.1 Data collection methods to be tested	
	·	4.2 The questionnaire	•
		4.3 Data collection by Questionnaire	. ,
		4.4 Coding and data entry for Questionnaire	•
		4.5 Medical history and examination	، .
	5.	VALIDATION OF MEDICAL DATA	19
!		5.1 Overview	
1		5.2 Methodology	
•		5.3 Conditions to be validated	
		5.4 Service Medical Records	
		5.5 Non-Service Records	
\$	6.	CONTIDENTIALITY AND PRIVACY ISSUES	23
		6.1 Confidentiality	
		6.2 Privacy	
	7.	STATISTICAL ANALYSIS OF THE PILOT STUDY	25
	8,	RPRENDICES	28
		8.) Structure of the Interview/Questionnaire	
		8.2 Structure of the Medical History and Medical Examination of Adults	
		8.3 Medical Examination of Children	

1. AUSTRALIAN VETERANS HERBICIDE STUDIES

1.1 Background

In its report of its second meeting held in Sydney 14th September, 1980 the Scientific Advisory Committee (SAC) considered a research protocol which set out the broad long-term strategy proposed by the investigators from the Commonwealth Institute of Health. The Committee reported that it "considered these planned investigations to cover fairly completely the possibilities for epidemiological investigation in Australia of the effects of herbicide exposure in Vietnam during the Vietnam war". The Committee identified measurement of exposure to herbicides and the comparability of Vietnam veterans and a proposed control group as two key issues which must be clarified before the scientific viability of the whole study could be assessed. The Committee also recommended expanded pilot studies to provide the data necessary for a fully informed choice of the best method within a spectrum ranging from a mailed self-administered questionnaire (SAQ) to interview and medical examination of all veterans and their proceny. It was considered that as far as possible these preliminary investigations should be incorporated into a single pilot study to avoid the delays of a sequential approach. It was noted that there may be advantage to all concerned if the Committee were to review plans for the pilot study prior to their commencement.

Work is currently proceeding according to a plan drawn up for the pilot survey. Due to limited resources in personnel and shortage of time it has not been possible to provide completed documentation for all aspects of the pilot study. The present submission is a summary which has been prepared to meet a deadline. Further development, particularly of data collection instruments, is proceeding rapidly and more information could be made available to the Committee during its meeting, if so desired. A progress report on exposure estimation is submitted in section 2 and revised plans and estimates for the investigation are submitted in section 3.

1.2 Postulated effects of herbicides*

The terms of reference as given by the Department of Veterans' Affairs to the now Commonwealth Institute of Health concerned the possible effects of contact with or exposure to Agent Orange and subsequent disabilities in Australian veterans, or in complications of pregnancy in their spouses and the occurrence of congenital malformations in their offspring. Although the possible effects of Agent Orange remain the primary concern of the investigators, the possible effects of exposure to other herbicides such as Agent Blue (cacodylic acid) will also be actively sought in the investigation.

Agent Orange consisted of a mixture of 2,4-D and 2,4,5,-T. The latter is contaminated during manufacture with TCDD (2,3,7,8-tetrachlorodibenzo-para-dioxin). The pharmaco-dynamics and toxicology of these chemicals has recently been reviewed by the Department of Health. 2,4-D may be absorbed from the gastrointestinal tract or by inhalation. Little absorption occurs directly though the skin. Absorbed 2,4-D is quickly excreted from the body, mostly in urine as the free acid. It does not accumulate in the body. There are many reports of consumption of sublethal doses of 2,4-D without any apparent ill-effects. However, occupationally exposed workers have complained of ron-specific symptoms such as excessive fatigue, epigastric pains, anorexia (loss of appetite), occasional upper respiratory tract symptoms and impaired taste sensitivity. Redical investigation has not implicated 2,4-D as the cause of all symptoms but did suggest indications of increased incidence of liver disease among workers with chronic exposure to herbicides. Isolated cases of peripheral neuropathy and contact dermatitis following exposure to 2,4-D have been reported.

2,4,5-T is readily absorbed from the gastrointestinal tract after ingestion and probably after inhalation. Skin absorption, however, is slight. Like 2,4-D it is readily excreted and is not stored in the body. Some metabolism does occur in animals but the bulk is secreted unchanged in the wrine. The oral dose required to produce symptoms in man is probably three to four grans. Medical examination of workers engaged in the manufacture of 2,4,5-T has shown increased incidence of chlorache which could be attributed to the presence of TCDD as an impurity. It should be noted that increased incidences of urinary porphyria, chloracne and hirsulism have been demonstrated in workers employed in manufacturing chlorinated phenols such as 2,4,5-trichlorophenel, the precursor of 2,4,5-T. Again, the responsible agent could be TCDD, and most reports do not distinguish its effect from possible effects of 2,4,5-T. 2,4,5-T has been shown to cause teratogenic effects in animals which cannot be wholly attributed to the presence of toxic impurities such as TCDD. Whether or not 2,4,5-T is carcinogenic cannot be deduced conclusively from results reported to date.

2,4,5-T, like 2,4-D, does not increase mutation rates nor stimulate mutagenic responses in rais and mice. It does, however, produce chromatid abnormalities in vitre in cultured numan lymphocytes and affect the chronosomes and reproductive mechanisms of mouse and hamster bone marrow cells. It should be added, however, that these effects may have been due to cellular toxicity rather than genetic alteration.

 Information in this section has been obtained mainly from unpublished documents prepared by the Department of Health, Camberra. TCDD was present in Agent Orange and Agent Purple used by U.S. military forces in South Vietnam. Knowledge of the texic effects of TCDD in man comes mainly from medical assessment of occupationally exposed workers engaged in the production of chlorinated phenols and their derivates. Limited data are available from known episodes of exposure of the general population. Table 1.1 lists known toxic effects attributed to TCDD in man.

TABLE 1.1 TOXIC EFFECTS OF TCDD IN MAN

<u>Dermatological</u> :	Chloracne Porphyria cutanea tarda Hyperpigmentation and hirsutism	
<u>Internal</u> :	Liver damage (mild fibrosis, fatty changes, haemofuscin deposition and parenchymal-cell degeneration) Raised serum hepatic enzyme levels Disorders of fat metabolism Disorders of carbohydrate metabolism Cardiovascular disorders Urinary tract disorders Respiratory tract disorders Pancreatic disorders	•
<u>Neurological</u> :	Polyneuropathies Sensory impairments (sight, hearing, smcll, taste)	
<u>Psychiatric</u> :	Neurasthenic or depressive syndromes	
	er, E. Reggiani, G. Sambreth, J. and Wipf, H.K., cup. Hyg. 22, 3273 (1979)	

Exposed individuals may develop a variety of medical conditions with chloracne, neurological and behavioural changes, liver and fat metabolism disorders and signs of porphyria cutanea tarda (a disorder of porphyrin metabolism) among the most frequently reported toxic effects. Reports from Sweden have shown recently a statistically significant association between human exposure to chlorephenoxy acids and chlorophenols and increased incidence of certain soft tissue sarcomata and lymphomata. Table 1.2 summarises the results of some toxicological experiments with TCDD in laboratory animals.

	. Dose (1)
D ₅₀ for laboratory animals Systemic lesions (liver, blood, skin, etc) and clinical chemistry abnormal findings at chronic	1 (0.6–1 15)ug/kg
administration Embryotoxicity, foetotoxicity,	. 0.1 ug/kg
postnatal growth retardation	. 0.25 ug/kg
eproduction, fertility	0.01 ug/kg
Immunodeficiency (atrophy of	
lymphoid tissue)	0.1 ug/kg
inzyme induction	1. ug/kg
Carcinogenicity	0.1 ug/kg
utagenicity (?)	2 ug/ml
(1) Indicative v	values
tote: lug = 0.001mg	

TABLE 1.2 TCDD - EXPERIMENTAL TOXICITY

Source: Homberger, E. Regggiani, G. Sambreth, J. and Wipf, H.K., Ann. Occup. Hyg. 22, 3273 (1979)

Chronic toxicity of TCDD is most often manifested as hepatic mecrosis (death of liver cells) and thymic and lymphoid atrophy. The degree of hepatic involvement appears to be dose and species related. Supression of the thymus and lymphoid tissue leads to decreased immune responses in mice, rats and guinea pigs. Acre of increasing severity was produced when increasing doses of TCDD were applied to rabbit's ears. A total dose of 0.002 to 0.003 mg/kg over a nine month period produced severe haemotological changes and death in rhesus monkeys, making these among the most TCDD-succeptible animals tested.

TODD is a potent teratogen which causes increased fetal mortality in animals. It produces cleft palate and kidney abnormalities in mice at doses as low as 0.001 ag/kg whilst depressed fetal weight and viscral lesions occur in rats at 0.0005 to 0.001 mg/kg. Teratological effects in rhesus monkeys have not been demonstrated. Studies on the carcinegenic potential of TCDD bave been less conclusive. The potential mutagenicity of 1000 in humans has not been determined. Freeding studies with rats have not shown mutagenic effects but TCDD has been shown to induce mutagenic changes in some strains of bacteria, in common with many other substances.

Cacodylic acid

When used as a herbicide cacodylic acid has the potential for absorption by inhalation and through the skin. No human data are known to be available on its dermal absorption and very little is known about human pulmonary absorption of organic arsenicals. Ingested seefood arsenic is apparently absorbed from the gastrointestinal tract. Whilst no data are available on the distribution of organic arsenic compounds in humans, studies with forestry workers exposed to cacodylic acid have demonstrated its rapid urinary clearance form the body.

Study of the biotransformation of cacodylic acid in living rats has shown that it is fairly stable in vivo and is not converted to inorganic arsenic. Any in vivo transformation of cacodylic acid in other species is not clear. Little data are available on the chronic toxicity of cacodylic acid in humans. Toxic effects of these organic arsenicals used as drugs are mainly manifested in the central nervous system and include encephalopathy and optic atrophy. Other less frequent side effect include dermatitis, liver damage and disturbances of the haemopoetic system. Cacodylic acid has been considered as a source of intexication of domestic animals leading to symptoms similar to those produced by chronic ingestion of inorganic arsenic. Chronic feeding of cacodylic acid to rats and beagle dogs has produced no significant effects on body weight, food consumption, organ weights, urinalysis or haematological system.

Organic arsenicals have no known mutagenic or teralogenic effects in man or animals and no conclusive evidence of carcinogenic activity in laboratory enimals is known. No epidemiological investigations are known to have been conducted on the carcinogenicity of cacodylic acid or other organic arsenic compounds.

There are only three reported studies of the toxic effects to humans of cacodylic acid and its salts in the recent literature. The most extensive documentation of cacodylic acid toxicity in humans is that of Peoples et al. (1979). These authors reviewed 34 uncontrolled cases of occupational exposure amongst Californian agricultural workers which occurred between 1975-79. Exposure occurred as a result of misuse, accident or equipment malfunction. Basically, cacodylic acid acted as a chemical irritant. Ingestion produced nausea, colic vositing and diarrhoea. Application to the eye produced mild conjunctivitis whilst dermal application produced a contact dermatitis or an allergic response. The worst case was that of a spray-rig operator who received particularly heavy exposure by dronching of his clothing and by splashing of herbicide solution into his mouth. He was hospitalised with "parelysis, irregular respiration, numbress and fainting". Investigation revealed no organ damage and recovery was spontaneous. Full recovery was always prompt in the other cases, and blood arsonic levels always remained normal. No chronic effects were reported.

Inorganic Arsenic Compounds

Chronic exposure to medicinal inorganic arsenics such as Fowlers' solution produces a characteristic syndrome of hyperpigmentation followed by keratoses and, infrequently, dermal neoplasia. This distinctive clinical syndrome has lead to general agreement that arsenic can cause skin cancer. There have been numerous reports and several epidemiclogical studies of the incidence of cancer amongst workers occupationally exposed to arsenic in mining and metallurgy, in the chemical industry and in agriculture. The epidemiological data are consistent with but do not demonstrate a causal relationship between inorganic arsenic and cancer of the skin and respiratory tract.

• There is nothing in the recent literature to suggest that cacodylic acid is degraded to inorganic arsenic in vivo. Indeed there is ample evidence that such a process would be contrary to the established metabolic fate of arsenic compounds in mammals.

Maldicsin (Malathion)

Maldiosin is an organophosphorus insecticide of moderate mammalian toxicity. It is rapidly metabolised to a variety of products and excreted largely in the urine. It is not cumulative in body tissues. Sublethal exposure can cause depression of plasma colinesterase activity but this requires a high intake. Spontaneous recovery occurs after cessation of exposure.

Other insecticides used in Vietnam include DDT. The chronic toxicity of DDT to man has been thoroughly investigated. Massive chronic exposure produces only a mild stimulation of the microsomal enzymes of the liver.

In this investigation the major postulated effects are those related to TCDD, since this is the potentially most toxic contaminant in Agent Orange which comprised a very high proportion of herbicide used in Vietnam.

2. AIMS AND OBJECTIVES OF THE PILOT STUDY

2.1 General Aims

The purpose of the Pilot Study is to assist in planning the mainsurvey. It addresses methodological issues related to study design including the comparability of Vietnam veterans and the proposed control group and, methods of data collection. It is not expected to provide data on the effects of herbicide exposure in Vietnam but is expected to test methodology and provide a basis for logical decision as to the best and most acceptable methods of the conducting the main survey.

2.2 Specific Objectives

The specific objectives of the pilot study are as follows:

2.2.1. To chose between several methods of data collection. The choice will be made primarily on the response rate and quality of data, although the cost and duration of data collection will also be a consideration.

2.2.2. <u>Comparability of Veteran and Control Groups</u> The pilot study will obtain data on comparability additional to that available a priori from existing records.

2.2.3. Test of Procedures to be used

As far as possible the procedures to be used in the family survey will be tested during the pilot study. The greatest emphasis will be on data collection and analysis related to the specific objectives of the pilot study.

19

¢√

3. RESEARCH PLAN

3.1. Vietnam Veterans and Control Groups

1. About 40,000 male army personnel served in Vietnam. About 11,000 male personnel served in the Army during the period of the Vietnam War but were not sent to Vietnam. It has been decided to restrict the study at this stage to male Army personnel for the following reasons:

(a) To avoid the introduction of possible confounding factors. This means the veteran and control groups should be as homogeneous as possible. The minimal medical standards of entry into the three Forces were not the same. The Army had a far larger contingent of National Servicemen than either the Navy or Air Force and the usual Service experiences (e.g. diet, living conditions, combat conditions) of members of each Force were presumably quite different. It was therefore decided to draw the veteran and control groups from within a single Force.

(b) The possible herbicide effects could be very small. As large as possible a sample of veterans and controls should be considered so as to maximise the chances of detecting such effects. The Army was the largest Force and also contained the highest number of potentially exposed individuals. It was therefore preferred to the Navy or Air Force.

(c) There are only a few hundred potentially exposed female Army personnel. Because of marriage and the subsequent change of surname it would be difficult to contact these individuals. Furthermore, even if all could be contacted a few hundred is too few for the likely detection of the types of effects to be considered in the family survey. It was decided to restrict the study, at least initially, to male servicemen.

Australian involvement in Vietnam ceased at the end of 1972. It was decided that only male servicemen who enlisted pre-1973 and who served in the Army at some period during the Vietnam War years would be included in the study. Of this group those who went to Vietnam will be known as the V group, those who did not will be known as the C group.

3.2. Comparability of Groups

Before undertaking a statistical analysis of the possible effect of herbicide exposure, it is necessary to compare the V and C groups. Significant differences between the groups should be noted and, where possible, corrected for in the final analysis. To date it has been possible to compare the V and C groups on the basis of age at enlistment, time spent in Army and National/Regular service. The two groups are statistically significantly different (p = 0.01) with respect to each of these three variables. Figure 1 illustrates the results.

The difference in the age at enlistment distributions of the V and C groups (fig 3.1 (a)) is due to the fact that, although there are none of the C group in the GE 36 category, there are 417 of the V group in this category. In the other 4 age at enlistment categories about 85% fall in the V group and 15% in the C group. The effects of age are well-documented in the epidemiological laterature and it should be possible to adjust for this difference.

Figure 3.1 (b) shows that, for the V group there is a higher percentage of Regular servicemen than of National servicemen. Exactly the opposite is true of the C group. It is not so obvious how one should adjust for this difference between the groups. This matter needs close attention. The psychological scores in the entrance medical exam could be of assistance in this regard as could further information to be obtained via the pilot study questionnaires.

Figure 3.1 (c) shows that the V group is different from the C groups in so far as a much larger propertion of the former remained in the Army for more than six years (this being the shortest optional sign on period for a Regular serviceman). This difference is probably largely attributable to the fact that more of the V group were Regular servicemen making a career of the Army. However other effects could also be operating and the data to be collected from the pilot study should be studied closely with regard to this difference.

• The results of the pilot study will be needed before the question of comparability can be addressed more fully. This will give information on other variables such as ethnicity, socio-economic status, rural/urban living, together with a self-assessment of the reason for not going to Vietnam. It is planned that Army medical records of the entrance physical examination will be used to give medical and psychological status at the time of enlistment.

3.3 Design of the Pilot Study

Twenty three Sydney metropolitan electorates have been selected. Six hundred individuals are to be drawn from these electorates, 300 from the V group and 300 from the C group. Three different interview modes (self-administered (SA), telephone (T) and face-to face (FF)) are to be assessed. One hundred individuals from both the V and C groups will be interviewed under each method.

Figure 3.2 illustrates the age at enlistment, length of service and Regular/Mational service profiles of the V and C subgroups in the selected Sychey electorates. These should be compared with the Australia-wide profiles illustrates in Figure 3.1. It is clear that, at least on the basis of these three variables, the chosen Sydney electorates are representative of the whole of Australia for V and C groups.

Since age at enlistment, length of service and Regular/National service status have been shown to be important variables, it was decided to stratify when selecting the pilot survey sample. To ensure that there are a sufficient number of individuals in each stratum, some of the data have been grouped. Subject to the contraints imposed by the overall numbers eveilable in the chosen Sydney electorates in each stratum, the design has been chosen to be as "balanced" as possible with respect to the V and C groups. Table 3.1 below shows the numbers to be sampled from each stratum Table 3.1: Number of Veterans and Controls to be selected at random from each stratum by service status and time in the Army.

Service	Time in	· Vietnañ	i (V)	non-Vie		
Status	Army	Age at LE 20	enlistment. GT 20	Age at LE 20	enlistment GT 20	
Regular	GT 2 yr.	, 38	42	48	43*	
Army	LE 2 yr.	38	42	40*	16* ·	**** * <i>*</i> ***
National	GT 2 yr.	37	25*	, 14*	2*	
Service	LE 2 yr.	37	41	48	89	
MARGINAL T	OTAL	150	150	150	150	•

* the maximum possible number so far indentified as resident in the Sydney study area.

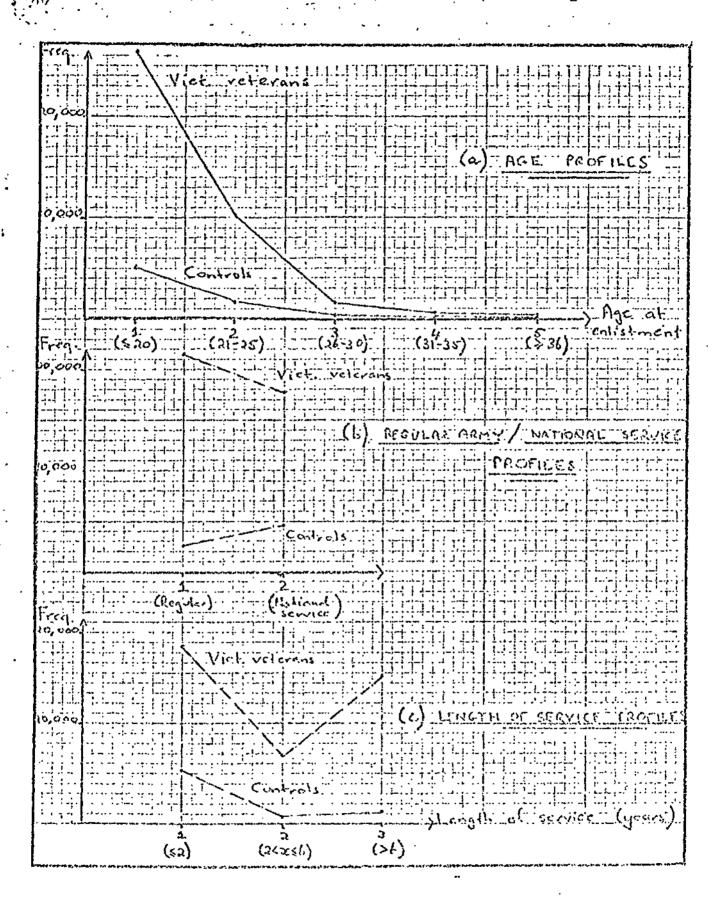


Figure 3.1 Profiles by (a) age, (b) service status and (c) length of service for the total population of the V and C groups in Anstralia.

- 12 -

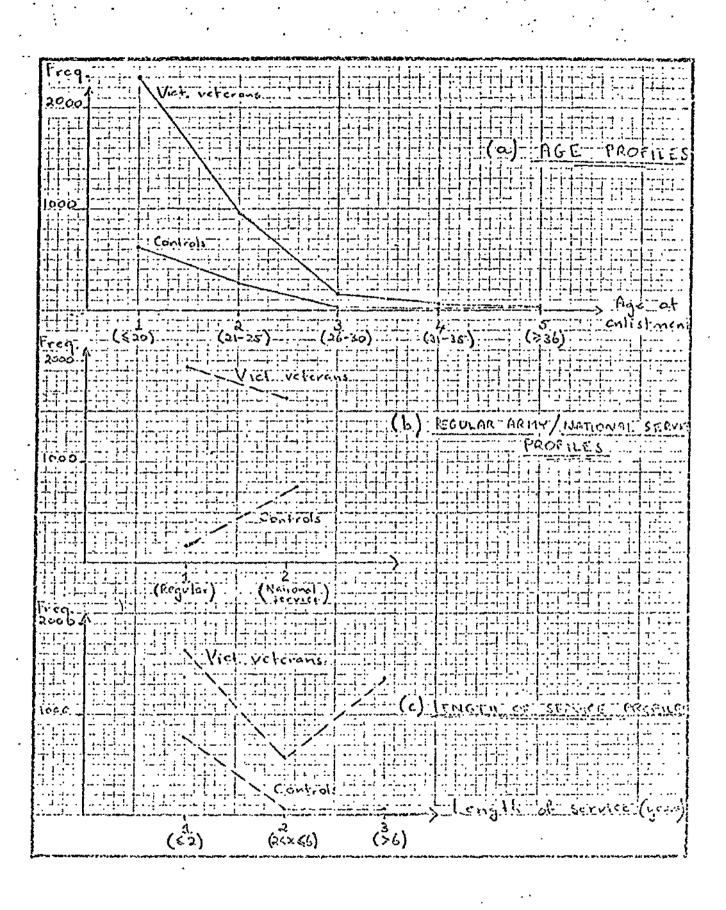


Figure 3.2 Profiles by (a) age, (b) service status and (c) length of ser ice for the population to be sampled in the Filot Study.

4. METHODS OF DATA COLLECTION TO BE TESTED FOR THE FAMILY SURVEY

4.1 Data Collection Methods to be Tested

Four different methods of data collection are to be tested in the pilot study giving a total of five different data sets for analysis. They are:

1. Self-administered questionnaire

- 2. Telephone interview
- 3. Face-to-face interview
- 4. Telephone interview and medical examination
- 5. Face-to-face interview and medical examination.

The same questionnaire will be used for methods 1, 2 and 3. Differing additional instructions, standard probes and explanatory remarks will be issued for the questionnaire for each of methods 2 and 3. The questionnaire is divided into two booklets - one for the male, the other for his wife.

The one questionnaire also serves veterans and controls. The areas of the questionnaire not applicable to controls are clearly designated.

The mailing initiating the self-administered questionnaire, telephone interview and face-to-face interview will take place on the same day. A mailing house will be used for the pilot study as this will be necessary in any type of family survey.

4.1 1. Self-administered questionnaire

The two questionnaires, two postage paid return addressed envelopes and two questionnaire comment slips will be mailed together with an individually addressed covering letter. A reminder letter, together with another set of questionnaires, comment slips and return envelopes will be sent $2^{1}/_{2}$ weeks later to non-responders. Ten days later, again, continued non-responders will be contacted by telephone reminder call and a door-knock reminder will be made about 12 days after that. There will be no deviation from the self-administered approach. Neither telephonists nor door-knock interviewers may conduct the interview. The door knocker may take delivery of the questionnaire.

4.1 2. Telephone interviews

An individually addressed letter will be mailed to each veteran together with two slips (on which he and his wife will suggest the best times and telephone numbers at which they can be contacted) and two postage paid addressed return envelopes. Telephone interviewing will take place as the return slips are received. Non-responders will be contacted by means of a printout provided by Telecom or by consulting telephone directories. Those without telephones will be door-knocked and interviewed face-to-face.

4.1 3. Face-to-face interviews

Initial contact will be by means of an individually addressed letter explaining the study and that an interviewer will call or telephone to make times for the interviews. The man and wife will be interviewed at times and places convenient to them.

)¢7

In all three methods an attempt will be made to get non-responders to complete a mini-questionnaire including brief health details and the reason for non-response.

4.1 4. Telephone interview plus medical examination

On completion of the telephone interview, the interviewer will offer, to a pre-selected sample, the medical examination. Family preference for location and time will be noted.

4.1 5. Face-to-face interview plus medical examination

On completion of the face-to-face interview the interviewer will offer to a pre-selected sample the medical examination. Again the family preference for location and time will be noted.

Appointments for the examination will be finalised from the Study office.

The entire fieldwork period from the mailing date to cut-off is two calendar months.

4.2 The guestionnaire

ΥÜ

The broad objectives of the questionnaire are:

- To collect all data that may be relevant. Areas to be covered are exposure to herbicides, servicemen's medical disorders, family birth defects, female reproductive histories, possible confounding factors, comparability of veterens and controls:
- . To collect valid data.
- . Upgrade personal details for continued subject surveillance.
- . Ease of management and administration.
- . To facilitate easy entry into computer and the subsequent editing.
- . To collect relevant data to categorise individuals for each disorder.
- . To attract and hold the interest of the subject.

It has been possible to design one questionnaire, which contains the items deemed necessary to achieve these objectives, that can successfully be both self- and interviewer-administered. The use of the standard questionnaire also allows for exact statistical analysis of the quality of data between methods and removes a variable from the assessment of response rates. Individual items have been designed to cover one or more of the following data areas:

- . general demographic
- socioeconomic
- .. comparability of veterans and controls
- confounding factors
- . long-term surveillance of the veteran
- exposure to herbicides
- . medical status of veteran
- . reproduction in women
- . birth defects in children.

Available literature and experience suggested that the male subjects would not adequately answer questions on reproduction in their wives, birth defects in their children nor be able to give the names and addresses of attending dectors or hospitals. It was, therefore, decided to provide one questionnaire for the man and a shorter separate questionnaire for his wife to provide details of her reproductive history and any birth defects in her children (details of the structure of the questionnaire are appended in 10.1).

The internal design of the questionnaire has considered:

- . The number of questions. Only those needed to gain necessary data have been included. No areas of interest are unitted.
- . Question design. The questions are simply worded; easily understood; not open to interpretation; allow for and cover all possible answers to each question.
- . Length. The questionnaire is of reasonable length with no unnecessary areas.
- . The order of questions is logical and tactful.
- . The subject's task is straightforward, simple and remains constant for closed questions.
- . The instructions and explanations to the subject or interviewer are adequate and clear, friendly and occur as frequently as necessary.
- Coding provisions are clear and accurate and allow for speedy operation.
- Nun-coded questions provide well-designed space for writing open-ended answers and the coding plan provides for the ultimate coding.
- . The skip instructions follow one system only. As both veterans and controls are using the same questionnaire clear definition has been provided where questions are not relevant for controls.
- . Comparability. Where possible and appropriate the questionnaire provides for comparability with other relevant studies.

4.3 Data Collection for Questionnaire

4.3.1 Interviews

Standard explanations, probes and extra question leads will be written into the questionnaires used for both telephone and face-to-face interviews. A questionnaire manual, specific interviewing manual and a coding manual will be issued.

-16-

4.3.2 Interviewers

The telephone interviewing, face-to-face interviewing, telephone reminder and door-knock reminder burgen of the pilot study is to be contracted to an interviewing consultancy. Chly firms capable of undertaking the family survey will be considered. The consultant will be required to provide female interviewers of the highest stangard and experience. Close field supervision will be mandatory to ensure correct interviewing techniques, quality control of data and standard approach.

In addition information will be provided by the consultant on fundamental comparability matters such as time taken for interview, number of calls (telephone, in person) to achieve interview, rapport, relative costs, times of day and week contacts were established. Each respondent will be asked to complete the subject's comment sheet, which was mailed with the questionnaire, to gain direct information from each subject about his or her feelings about the questionnaire and the study in general. After each telephone and face-to-face interview the respondent will be asked these questions also. Further feedback about the pilot study, the questionnaire and the data collection method will be gained in debriefing sessions with interviewers and their supervisors.

4.4 Coding and Data Entry for Duestionnaire

4.4.1 Coding

Where the possible range of answers to a question can be anticipated, the question is pre-coded. Where tables of responses occur, the coding scheme is pre-planned. Alphabetical punching will be used where coding is impossible and where absolute accuracy of recording is meeded e.g. names and addresses of subject's dectors and hospitals. Coding schemes for open-ended questions will be devised from the pilot study questionnaire data. The questionnaire is designed so that no rewriting nor transcription of coded answers is required.

Solf-administered questionnaire

The subject will tick pre-coded baxes or write answers in full. These completed schedules will be edited and postcoded by study staff.

Telephone and face-to-face interviews

The interviewer will automatically code each reply except toose requiring postcoding which will be done in the office.

4.4.2 Data Entry for Questionnaire

The questionnaire layout is designed so that this can be done straight off the questionnaire.

4.5 Medical History and Medical Examination Development

The medical examination is being developed in order to examine 200 families, 100 of whom will be controls and 100 will be veterans. 100 of the families have been interviewed by telephone and 100 face to face.

The medical examination is planned to be the same in essentials in the pilot study as any medical examination that may be conducted in the main survey of families.

4.5.1. Objectives

The objectives of the medical examination in the pilot study are:

1. To compare the methods of data collection i.e. to determine if medical examination contributes to the quality of the data.

2. To help validate information obtained at interview.

3. To screen subjects for

(i) Specific conditions - in the past or present, that could be related to herbicides.

(ii) Present state of health.

(iii) Indications of chronic disease that may or may not be related to herbicide effect.

: îg

4. To look for observable birth defects in the offspring of subjects.

4.5.2. Rationale

. The conditions presently regarded by Veterans as related to herbicide exposure include:

Skin disease - particularly chlorache;

Altered Behaviour e.g. violent mood swings;

Neurological symptoms such as numbress and tingling of extremities; Various gastro-intestinal disturbances.

Many of these complaints are subjective and difficult to measure. With this in mind the proposed Medical Examination will not be primarily disease oriented but rather symptom oriented.

It will involve a detailed Medical History in order to determine if the outcomes of interest exist, but in the context of post and present health.

Personal, family and occupational histories as well as a physical excaination with special amphasis on target areas will be included.

A series of psychological tests in common use are planned in an effort to elucidate the particularly difficult area of behavioural change. It is proposed that the medical examinations should take place at a centrally located public Hospital or other facility.

A team of two physicians, one paediatrician, 2 nurses and a clerk should be able to handle 4 families in the examination period which is estimated to be 3-4 hours.

The location should have laboratory, equipment, waiting room and interviewing room facilities.

The medical history and physical examination will be performed by separate physicians, while psychological tests will be supervised by nurses.

5. VALIDATION OF MEDICAL DATA

5.1 Overview

(*)

Medical record validation is planned to run concurrently with the checking, editing and coding as well as input of the data. It is important that the validation and input phases are co-ordinated and that an even balance of work is maintained. Medical record validation will be performed by the medical record administrator (Ms. Keitha Jones) appointed to the project, with the assistance of a second medical record administrator.

5.2 Methodology

Upon receipt of information from 600 Pilot Study survey questionnaires, information will be checked, edited, coded and input by key punch operators.

Computer lists of all YES responses to medical questions will be generated, providing the subject has completed the section on health care facility treatment/type of facility/address of facility/approximate date of treatment.

Listings will be by subject name with groupings by health care facility to be approached.

Computer validation checklists will be generated for each subject, containing the following information;

SUBJECT'S NAME/ADDRESS/DOB/QUESTION NUMBER (YES RESPONSE) NAME OF HEALTH CARE FACILITY.

Methodology of validation of Hospital Medical Records will be as follows:

Proposed Validation Format

- 1. Condition investigated
- 2. Condition not investigated
- 3. Condition investigated but not validated
- Condition investigated/condition confirmed and accounted for by known disease factors
- Condition investigated/condition confirmed but not accounted for by known disease factors

Lists of medical records to be viewed will be sent to each hospital medical record administrator/hospital administration with a photocopy of the subject's signed consent to release information. The subject's original consent form will be retained within the Herbicide Study offices.

Each validation checklist will be coded by the H.R.A. using the International Classification of Discases 9th Revision W.H.O. as each condition is validated.

Validator's initials and date of validation will also be entered.

5.3. Conditions to be validated

14

The following target organs/systems/conditions will be assigned specific disease codes, using I.C.D.9 for the purpose of validation. Broad I.C.D.9 groupings will be used for preliminary statistical analysis.

TARGET ORGAN/SYSTEM/CONDITION	ICD GROUPING	ICD SPECIFIC CODES
Dermatological :	680 - 709	to be decided
Neoplastic	140 - 239	.
Hepatic .	5 7 0 - 573	
Haemopoetic	- 280 - 289	
Immunological	•	
(Endocrine/Metabolic/Nutrit)	240 - 279	
Cardiovascular	390 - 459	·
Renal	580 - 599	· ·
Reproductive - Male	600 - <i>6</i> 08	(D.S.M. 111) (ICD 9-300-316)?
(Incl. Sexual)	· ·	
· - Female	630 - 676	610-629
Neurological	320 - 389	

Medical record validation will also include checking hospital medical records for:

Reported deaths of offsprings)	·
Reported neoplasms of offsprings)	VETERANS & CONTROL
Reported Birth defects of offsprin	ig)	

Reported birth defects, reported deaths/reported neoplasms of offspring will be coded using ICD 9 after medical record validation.

-20-

5.4 Service Medical Records (covering the period of Vietnam Conflict)

Army health services medical records are stored in Melbourne (separately from the Central Army Records Office) and will be viewed in order to determine:

- 1.1 Type of medical data available Number of medical examinations performed Content of each medical examination Methods of question batteries/scoring used by the Army medical personnel Methods of determining medical status on entry into the army Determine who will retrieve/select 600 index cards and pre-code the information
- 1.2 It is proposed that the statistician and medical record administrator view and select these records for the Pilot Study
- 1.3 These records are stored via the last two digits of the Army service number (6 or 7 digit number depending on type of enlistment).

5.5 Non-Service Records

5.5.1 Validation using Huspital Records

5.5.1.1 In all subjects

Identification sheet/reported final diagnoses

Hospital discharge summary/concurrent final diagnoses - copy retained by M.R.A.

Operation charts

Various treatment charts

Physician's notes (past/present history of illness to be validated) Nurses notes

Consultation charts

Laboratory charts/biochemistry - Abnormal results/x-ray/cat scans/nuclear medicine/special radiological procedures Cancer registration motification and subsequent forms Hospital discharge reports (cases where no discharge summary is available)

5.5.1.2. Additional sources for birth information and birth defects

Obstetrical charts/delivery charts Newborn (reported birth defects) charts

5.5.2 Validation with Ceneral Practitioner Records

The methodology will be as for hospital medical records, refer 5.2.1 with computer validation checklists, and standard contract letter (comptuer generated) requesting validation of reported yes responses to target organ conditions.

The quality of data obtainable from G.P. records is at present an unknown factor. The retention and storage as well as retrieval methods is also an unknown factor. The R.A.C.G.P. P.O.M.R. system has been introduced to many G.P. surgeries in N.S.W. and in these cases retrieval of recent medical information should present no problems.

5.5.3. Validation with Specialist Medical Records

..... The methodology will be as for Hospital/G.P. records and presents the same problems of retrieval systems. Quality of data available is also an unknown factor.

5.5.4 Validation using other Medical Record Sources

- 1. Death certificates
- 2. Post mortem reports
- 3. Coroners Court Medical Records may be used for reported deaths by means of misadventure. These reports do not appear to be sent to hospital medical record departments as a matter of course.
- 4. Health Statistics Eureau
- 5. Perinatal Statistics Unit Commonwealth Institute of Health Sydney University - Dr. Paul Lancaster.
- 6. Maternal and Child Health Division of Health Commission Dr. (Grattan-Smith)
- 7. Community Health Centres
- 8. Medibank for 1975 is an unbiased although limited source of information (as a fall-back validation instrument). Records are hold by the Commonwealth Department of Health, and could possibly be used as a validation for reported diagnoses or as an independent source of data on outcome. This is being investigated further. The major problem at present appears to be retrieval of identifying information..

6. CONFIDENTIALITY AND PRIVACY ISSUES

6.1 Confidentiality

Much of the information being sought is sensitive and personal, and some may be relevant should the veteran make a future medical claim. In order to reduce non-compliance, it is essential that information collected from subjects should be used only for the purposes of the investigation, and that this can be absolutely guaranteed. A unique confidential survey number will be assigned to each subject and only this number will be used to identify data. A separate f le will be kept of names, service number and this confidential survey number.

The investigation should be required to refuse access to individual data to any other government department or organisation. A means to ensure this is currently being investigated, one possibility being that members of the study team should have the status of Census Officers.

6.2 Privacy

Medical record administrators constantly face the problem of balancing the desire for personal privacy against the need for public/research information. In many situations a great deal of personal discretion is used, since legal precedent is practically non-existent.

6.2.1 New South Wales Privacy Committee

The New South Wales Privacy Committee was established under the Privacy Act, 1975 (N.S.W.) as a direct result of Professor W.L. Morrison's Report on the Law of privacy (1973). The 13 members of the Privacy Committee have four main functions; namely - Research (to research and develop a general policy towards privacy), Complaints, Public Education, and Law Reform.

6.2.2 Health Commission of New South Wales

The Health Commission of N.S.W. refers any requests for research involving difficult confidentiality issues to the N.S.W. Privacy Committee, and is usually guided by that Committee's decision, before allowing the researcher access to Hospital Medical Records.

The Health Commission of New South Wales has also distributed a Circular No. 80/106, issued 31st March 1980, to all Hospitals and Community Health Centres.

Section 5 of this circular states "No information concerning a patient or client is to be supplied to another person without the written consent of the patient or client. This written consent must be preserved in the case notes". The client must be INFORMED of the purposes of the body requesting his confidential information, and must be legally capable of giving consent. This consent must be freely given, and cover what is required.

Section 8.3 states "Information should not be supplied for research without consent of the patient or consultation with the appropriate bespiral or regional authority. Attention is drawn to the guidelines for access to data produced by the Privacy Committee".

-23-

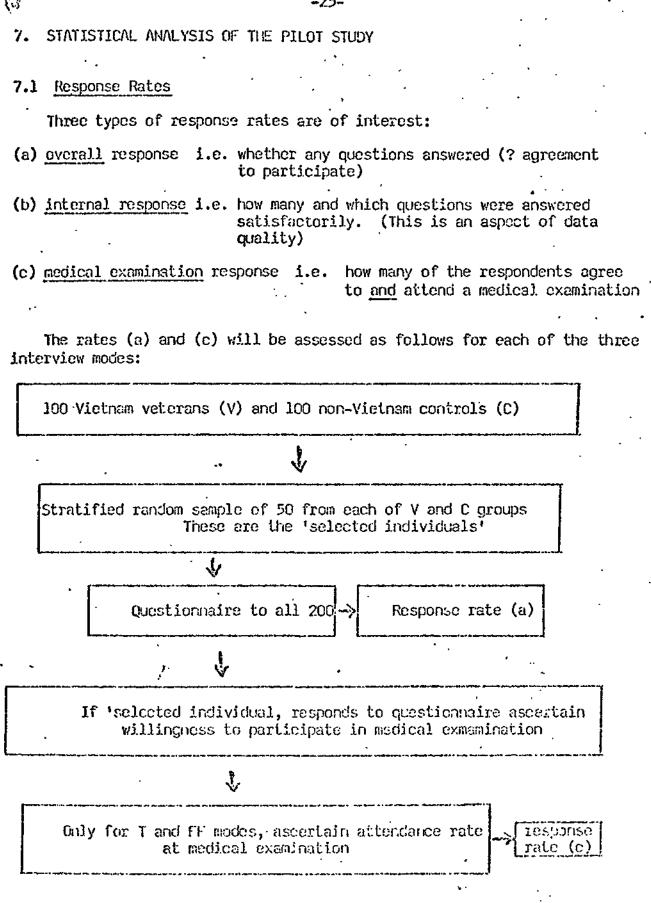
6.2.3. Action being taken

Letters explaining the aims, recuirements and methodology of the Veterans Herbicide Study will be sent to both the Privacy Committee of N.S.W. and the Health Commission of N.S.W., and if required, discussions will be organised between members of the Herbicide Study Group and the Privacy Committee. Prof. L. Davidson will be writing to the Department of Veterans' Affairs in Camberra to address the question of confidentiality of a national level.

At no time will medical records of any kind be viewed by a member of the Veterans Herbicide Study without the express informed consent of Veterans/Controls/Wives etc. Production of the patient's signed consent will accompany all requests for medical record validation.

Confidentiality and privacy of questionnaires will be maintained at all times within the offices of the Herbicide Study Group.

ξA



-25

Siemiatycki* has found that the three interview modes yielded response rates of

(a) SA = 70.3% (b) T = 73.5% (c) FF = 84.1%

Similar results are expected in our study and will be presented as follows:

Interview . Mode	Pecentage overall response	Within respondents % positive response to medical	Within respondents % attendance at medical
SA T FF			(estimate only)

The estimate of the % attendance at medical for the SA mode will be calculated on the basis of the observed mean attendance rate among those in the T and FF modes who gave a positive response. Only an estimate is to be calculated for the SA mode because of the time requirements for the pilot survey. All response rates will be calculated using appropriately weighted values from each stratum.

The rate (b) will be used to identify sensitive areas of the questionnaire whose wording should be reconsidered and to alert the statistician to tests whose power may be seriously affected by the presence of missing values. Power studies will have to be conducted in the light of the (b) response rates.

All three response rates will be used as estimates of the figures to be expected in the main survey power calculations associated with the various hypotheses to be tested can then be made using these estimates.

7.2 Quality of data

There are two important aspects here:

 (a) the problem of non-response on specific questions should be addressed. This has two obvious implications -

(i) can the question be changed so as to increase response rate?

(ii) what is the effect on the power of the tests to be carried out using, say, estimates of the missing values?

(*) J. Sicmiatycki. A comparison of mail, telephone and home interview strategies for household health surveys ADPH 69: 238-245, 1979.

-26--

- (b) The problem of bias i.e. false reporting of medical status. There are several ways in which one can try to detect this and determine how often it occurs in different types of individuals:
 - (i) use of medical records librarian to check on diagnosed illnesses
 - (ii) use Army entrance medical examination data if feasible on some reported illnesses
 - (iii) use incidence of medical disorders thought to be unrelated to herbicide exposure to "flag" over-reporting
 - (iv) look at correlations between the battery scores on the questionnaire and on the medical. Low correlation could indicate false reporting and/or an inconsistent form of scoring in these two modes.

7.3 Comparability

The issue of comparability of the V and C groups has several aspects:

- (a) Medical records of the entrance exam will be available on all 600 individuals. In addition, age at enlistment, length of service and Regular/National service status are already known for each individual.
- (b) Additional information will only be available from respondents. It is therefore necessary to determine whether the respondent (R) and non-respondent (NR) sections of the V and C subgroups sampled are comparable. This will be done via
 - (i) entrance medical exam records, age of enlistment, length of service, Regular/National service status, place of residence
 - (ii) a mini-questionnaire to NN's. This will ask for education, occupation and any chronic medical problems in self or family.

If the R and NR sections of the sample of 600 are comparable on the basis of (i) and (ii) in both the V and C groups, no adjustment is necessary. If not, the differences should be ascertained and taken into account when preparing power calculations for the main study and devising possible statistical analyses.

- (c) The R sections of the V and C subgroups will be compared via additional information on the questionnaire e.g. nationality, income, education, occupation, rural/urban status.
- (d) Within the V subgroups of respondents it will also be necessary to compare those who went into the field with those who slayed on the bases.

If it is found that groups are not comparable, the differences should be ascurtained and their known effects in the areas of interest should be studied closely. Whenever possible, an appropriate adjustment should be incorporated in the endysis.

8.	APPE	ENDICES		• .	r			•			
8.1	l <u>Stru</u>	ucture d	of the In	terview/G	uestion	naire		•			
	•	• .	•	A. MAL	<u>E QUEST</u>)	IONNAIRE			(For	Filot	Study)
1.	Pers	sonnel i	Informatio	on .					•		•
2.	2.1 2.2	Natura Subjec 2.2.1. 2.2.2. 2.2.3.	formation of study ts partic Importa Volunta Confide ts for fu	cipation ance ary ential	formatio			•			•
3.	3.1 3.2	What t 3.2.1. 3.2.2.	s. fill in o do with Where t Date to ts for he	a complete a send it send it	ed quest t by	ionnaire	•				
4.	4.1 4.2 4.3 4.4 4.5	Todays Surnam Given Addres Hone p Work p	e	er er			•	, . , .	• •		
E-				.~	JGI						
	5.1 5.2 5.3 5.4	Type o Years Tertia	s f birth f place w of school ry qualif origins	ing	d while	growing	up '		·	· .	•
6.	6.2	General 6.1.1. 6.1.2 6.1.3.	l and Exp l job his Prior to While in After le ntact wit	tory going de defence aving def	fence se services ence se	s rvices	substa	 ences	· • •	ē	
	6.4	Details 6.4.1 6.4.2 6.4.3	s of defe Date of Date of Status w	enlistmen discharge	t		, :		•		
۰.	6.5	6.5.1	6.5.2.2		al expos chemica carrying or reps	als) or locc				агту	

6.5.2.4. In area while it was being sprayed by aircroft 6.5.2.5 In area while it was being sprayed from vehicle, boat or backpack 6.5.2.6 In area where vegetation was dead and dying 6.6 Leisure time exposure to specific chemicals and substances 7. Medical history 7.1 Height 7.2 Weight 7.3 Self-rating of health 7.3.1 Physical health 7.3.2 Mental health Specific medical conditions requiring validation 7.4 7.4.1 Dermatologic 7.4.2 Neoplastic 7.4.3 Hepalic 7.4.4 Hacmopoietic 7.4.5 Immunologic 7.4.6 Cardiac 7.4.7 Endocrine conditions 7.4.8 Urinary/kidney conditions 7.4.9 Reproductive 7.4.10 Neurologic 7.4.11 Psychological 8. History of smoking, alcohol and marijuana use 8.1 Smoking history 8.1.1 Now/ever 8.1.2 Stopped/started 8.1.3 Quantity 8.2. Alcohol Consumption 8.2.1 Now/ever 8.2.2 Stopped/started 8.2.3 Quantity 8.3. Marijuana uso 8.3.1 Ever 8.3.2 Quantity Marital history 9.1 Current marital status 9.2 Number of marrianes 9.3 Number of relationships lasting more than 6 months 10. Pregnancy outcome 10.1 Record of all live births 10.2 Record of all occasions on which tried for a period of at least a year to conceive a child but were not able to do so 10.3 Record of all pregnancies not ending in a live birth 10.4 Record of all children born with birth defects 10.5 Record of all children discnosed as being cancer

+-29--

ĊŚ

11. Perceptions of husbands or ex-husbands health 11.1 Physical health 11.2 Mental health

- Closing statment
 - 12.1 Thanks
 - 12.2 Reminder about what to do with questionnaire

FEMALE QUESTIONNAIRE Β.

- Personnel information 1.
- 2. General information
 - 2.1 Nature of study itself
 - 2.2 Subjects participation
 - 2.2.1 Importance
 - 2.2.2 Voluntary
 - 2.2.3 Confidential
 - 2.3 Contacts for further information
- Instructions 3.
 - 3.1 How to fill in the questionnaire
 - 3.2 What to do with completed questionnaire
 - 3.2.1 Where to send it 3.2.2 Date to send it by
 - 3.3 Contacts for help in filling in questionnaire
- Subject identification 4.
 - 4.1 Todays date
 - 4.2 Surname
 - 4.3 Given names
 - 4.4 Address in full
 - 4.5 Home phone number
 - 4.6 Work phone number
- Demographics 5.
 - 5.1 Date of birth

 - 5.2 Years of schooling5.3 Tertiary qualifications
 - 5.4 Racial origins
- 6. Occupational History 6.1 Ceneral job history
- 7. Medical history
 - 7.1 Height
 - 7.2 weight
- History of smoking and alcohol consumption 8.
 - 8.1 Smoking history
 - 8.1.1 Now/ever
 - 8.1.2 Stopped/started
 - 8.1.3 Quantity
 - 8.2 Alcohol consumption
 - 8.2.1 Now/ever
 - 8.2.2 Stopped/started
 - 8.2.3 Quantity

Marital history
 9.1 Current marital status
 10. Pregnancy outcome
 10.1 Record of all live births including children who have since died

- 10.2 Record of all occasions on which tried for a period of at least a year to conceive a child but were not able to do so
- 10.3 Record of all pregnancies not ending in a live birth 10.4 Record of all children born with birth defects
- 10.5 Record of all children diagnosed as having cancer
- 11. Perceptions of husbands or ex-husbands health 11.1 Physical health
 - 11.2 Mental health
- 12. Closing statement
 - . 12.1 Thanks

12.2 Reminder about what to do with questionnaire

8.2 Structure of the Medical History and Medical Examination of Adults

It is proposed to examine 200 subjects and their children.

The time of the medical examination will be approximately 3 to 4 hours.

It is proposed to examine the veterans children at the same time generally in the company of their mother.

PROGRAMME

The proposed medical examination will be in six parts:-Administration, medical history, laboratory data collection, physical examination, psychological tests, examination of offspring.

SCOPE AND CONTENT OF THE MEDICAL EXAMINATION

- ADMINISTRATION 10 minutes. During admistration identification details and age etc. will be collected
- MEDICAL HISTORY 45 minutes. Performed by Physician No. 1. The system review will be a standard medical history with more or less emphasis on outcomes of interest.
- 3. LABORATORY DATA 15 minutes. Vene puncture to be performed by a nurse. Laboratory data to provide haematology and biochemical information. - Provision to be made for serum storage at -70° C. The nurse will also record vital statistics e.g. neight, weight and supervise spirometry.
- 4. PHYSICAL EXAMINATION 60 minutes. Performed by Physician No. 2.
 - (i) General examination major systems.
 - (ii) Skin examination with photography if necessary.
 - (iii) Neurological examination.
 - (iv) Examination of target organs e.g. liver, spleen, lymph glands and testes.

5. PSYCHOLOGICAL TESTS - 60 minutes.

Proposed Psychological tests are the Cornell Index (C.I.) and the Minnesota Bultiphasic Personality Inventory (MMPI). Two other indices that may be suitable are being considered - the

Orme questionnaire and the Dock Depression Inventory. A rowrun of the Army's psychological tests prior to entry into the services is being considered.

These tests may be administered by a nurse.

\$4

6. OFFSPRING

- examination to be performed by a Paediatrician.

(i) · General physical examination.

(ii) Birth defects.

8.3 Medical Examination of Children

As previously stated it is intended that the children of veterans be examined by a Paediatrician at the same time as the subjects are being examined.

Resources are being planned on the basis of examining approximately 400 children.

The medical examination of the children will have as its objectives:

1. An estimate of present state of health.

2. Recording of any observable birth defects

3.__ validation of any reported birth defects or medical conditions.

A provisional list of birth defects has been compiled based on the birth defects to be included in a case-control study of the effect of service in Vietnam to be conducted by the Center for Disease Control, Atlanta, USA.

A parent of the children will be asked about the listed birth defects and confirmation will be sought either with evidence of surgical correction or at physical examination.

Where the terminology is general and a positive response is obtained, specification and confirmation will be obtained via hospital and doctor medical records.

8.3.1. List of Birth Defects

SPINA BIFIDA AND/OR HYDROCEPHALUS MICROCEPHALUS **NEUROF IBROMOTOSIS** ANOPHITHALMOS MICROPHTHALMOS **BUPHTHALHOS** CONGENITAL CATARACT COLOBOMA ANOMALY OF THE EAR - IMPAIRING HEARING HEART CONDITIONS CONGENITAL CYSTIC DISEASE OF ANY ORGAN ANOMALIES OF THE GASTRO INTESTINAL TRACT CLEFT LIP AND/OR PALATE : **HYPOSPADIUS EPIDSPADIUS** ANOMALIES OF THE URINARY TRACT ANDMALLES OF THE FEMALE GENITAL TRACT CLUB FOOT REDUCTION DEFORMITIES OF THE LIMBS CHONDRODYSTROFILY OSTEO GENESIS IMPERFECTA HEREDITARY DEDEMA OF THE LEGS SPECIFIC ANGMALIES OF HAIR SPECIFIC ANOMALIES OF NAILS ANDHALIES OF THE ENDOCRINE SYSTEM SITUS INVERSUS DOWNS SYNDROME DIAPHRAGMATIC BERNIA CONGENTITAL NEOPLASM CYOTOMEGALO VIRUS HERPES STMPLEX SYPHYLIS

SECTION 2

DRAFT REPORT - 26/02/81

HERBICIDE EXPOSURE IN VIETNAM

CONSIDERATIONS

JOHN ROGERS

÷.,

TABLE OF CONTENTS

	•	
1.	INTRODUCTION	1
2.	HERBICIDES USED BY US FORCES	1
3.	HERBICIDES USED BY AUSTRALIAN FORCES	. 4
4.	NON HERBICIDE EXPOSURE	5
5.	SUMMARY OF POSSIBLE CHEMICAL EXPOSURES IN VIETNAM	5
6.	MODELLING EXPOSURE	6
7.	DATA	6
8.	AERIAL SPRAYING	·7 ·
	a) Spray drift	8
	i) "Deterministic" model Conclusions	8 10
•••	ii) "Statistical" model Comments	11 11
9.	RECOMMENDATIONS	13
10.	REFERENCES	14
	APPENDIX I Comments on Recommendations	19
	APPENDIX II Additional references required	20
	APPENDIX III "Statistical" model	23

INTRODUCTION*

Research on 2,4-D, 2,4,5-I and related herbicides began during World War II, and had at that time a clearly military connotation. However, herbicides were not used for military purposes in World War II. The first, small-scale military use of herbicides was in the 1950's in the Malayan "emergency". In the early 1960's the possibility of tactical use of herbicides was given considerable impetus. A number of herbicides were evaluated, in various combinations, for their phytoxic effectiveness in South Vietnam.

In South Vietnam, the first military herbicide operations were carried out in early 1962, and were phased out in 1971. After a relatively slow buildup from 1962 to 1965, the operations increased rapidly to a peak in 1967, declined, but only slightly, in 1968 and 1969, and dropped sharply in 1970. According to information from US Department of Defence, the last herbicide spraying by fixed-wing aircraft was flown on January 7, 1971. After this, herbicide operations were limited to spraying around perimeters of the fire bases, on enemy cache sites, and along land and water communication routes, and were all carried out by helicopter or on the ground. The last helicopter operation under U.S. control was flown on October 31, 1971.

Herbicides used by US forces

The herbicidal "Agents" used for military purposes in South Vietnam were identified by code names referring to the color of bands painted on the containers of the chemicals. These of interest to this study are the Agents: Orange, White & Blue.

Agent Orange is a 50:50 mixture of the n-butyl esters of 2,4-D ([2,4-dichlorophenoxy]acetic acid) and 2,4,5-T ([2,4,5-trichlorophenoxy]acetic acid). Each gallon of Orange contained 4 lb of 2,4-D and 4.6 lb of 2,5,5-T on an acid ecuivalent basis.³ Orange was the agent used most extensively in the Vietnam war until its use was terminated on April 15, 1970 because of the concerns of its possible teratogenicity and its contamination with the highly toxic TCDD (2,3,7,8-tetrachlorodibenzo-para-dioxin).

Agent White is a mixture containing 2 lb of 2,4-D and 0.54 lb of picloram (4-amino-3,5,6-trichloropicolinic acid) per gallon on an acid equivalent basis. (or 4:1 on a molar basis). It is a formulated product containing 2,4-D and picloram as the triisopropanolamine salts, with the addition of surfactants and water.

*This introduction is based on material in reference (17).

Acid equivalent is the weight of the acid form of the chemical. this is used because the weights of various ester or amine formulations vary. Expression in terms of acid equivalents provides a uniform basis for comparison of different formulations. Agent Blue was formulated as the sodium salt of cacodylic acid (hydroxydimethylarsine oxide). It contained a minimum of 21 percent sodium cacodylate with additional free cacodylic acid for a total dimethylarsinic acid equivalent of not less than 26 percent on a weight basis, or 3.1 lb of cacodylic acid and about 1.7 lb arsenic per gallon, with 5 percent surfactant and 0.5 percent antifoam agent.

All agents were intended for use at a rate of 3 gal./acre (28 litres per hectare), except that in the earlier operations and on rare occasions thereafter, only half of this dose was used. The herbicides were applied by US forces fixed-wing aircarft (UC-123), helicopter (UH-1), from trucks, from river boats, and from backpacks. South Vietnamese forces may have also been involved disseminating the herbicides Orange, White & Blue by these methods.

Both aircraft types were outfitted with special spraying equipment, consisting essentially of a container for the herbicide and a spray boom with nozzles. The container of the UC-123 spray system had a nominal capacity of 1000 gal. and the plane normally flew at 150 ft. (45 m) with a delivery speed of 130 to 140 knots. The "spray-on" time of 3 1/2 to 4 minutes permitted approximately 950 gallons of herbicide to be distributed at the rate of 28 litre/hectare over a path of 14 km length. During the peak of activity (1968-1969) approximately 30 C-123/UC-124 aircraft were employed. However, many other squadrons of C-123 aircraft were used routinely throughout South Vietnam in transport operations (4).

The copacity of the UH-1 spray system container was 200 gal. but the helicopter could carry only 100 gal. due to weight limitations. Spraying by fixed-wing aircraft accounted for the greater majority of the nerbicide used in the Vietnam war, at least into the later part of 1970 from which time on helicopter herbicide operations increased and gradually became predominant, until they became the only aerial means of herbicide delivery. (17)

The amount of herbicide used by year is listed in table 1 (17) and the estimates of quantities of herbicide component total usage is given in table 2 (66). The region that received the greatest concentration of herbicides was the Rung-Sat Special Region south of Saigon and adjoining Phoue Tuy province (where the Australians were posted). This level is reflected in the quantities used in military region III which included the Rung-Sat Special Region (table 3). The correspondence of spray missions in military region III and the positions of Australian soldiers has yet to be determined - and the numbers involved is subject only to conjecture.

,									
	Applicat	ion of Hr	rbicide	<u>Table</u> s in th	l Ö Vietna	am War I	by Year	(17)	•
•					Gallons				
	1962-	Aug-De	9011110 90		GATIONS				•
	July 1965	1965	1966	1967	1968	1969	1970	<u>1971</u>	<u>Total</u>
Orange	NAa	.37	1.64	3.17	2.22	3.25	.57	.00	11.22
White	NAa	0	.53	1.33	. 2.13	1.02	.22	.01	5.24
Blue	NЛа	0	•02	.38	.28	.26	.18	•00	1.12
Total '	1.27	.37	2.19	4.88	4.63	4.53	.97	.01	18.85
a Nota	available			•	• • • • • • • • •		· • • • • • • • • • • • • • • • • • • •		
•	• •		•	• •		. ' •	6		
· · ·	•							• .	
		. •				<i></i>		•	
TABLE 2.	Estimated							ted in	
TABLE 2.	Estimated South Viet							ted in	.*
TABLE 2.								ted in	.*
P .	South Vier								.*
Chemical	South Vier						(65) Pound:		.*
Chemical 2,4-D	South Vier					<u>/ 1971</u> ((65) Pound: 55,94	5	.*
Chemical 2,4-D 2,4,5-T	South Vier					<u>, 1971</u> ((65) Pound: 55,94	5 10,150	
Chemical 2,4-D 2,4,5-T 1CDD ^a	South Viel					<u>/ 1971</u> ((65) Pounds 55,94 44,23	5 10,150 32,600	.*
TABLE 2. Chemical 2,4-D 2,4,5-T TCOD ^a Picloram Cacodyli	South Viel					<u>, 1971</u> ((65) Pounds 55,94 44,23 3,04	5 10,150 32,600 368	.,

a The mean TCDD concentration in Herbicide Orange was estimated at 1.98 ppm.

¥ ×

· .	Hero	Herbicide Expenditure (gallons)			
Combat Tactical Zenes	Orange	White	Blue		
CTZ I	2,250,000	363,000	298,000		
CTZ II	2,519,000	729,000	473,000		
CTZ III (includes Saigon)	, 5,309,000	3,719,000	294,000		
CTZ IY	1,227,000	435,000	62,000		
Subtotals	1,227,00	5,246,000	1,127,000		
Grand tota	1		17,678,000		
· · ·					

TABLE 3 US Herbicides Expenditures in South Vietnam, 1962-1971: A Breakdown by Conput Tactical Zone *

* Source: HERBS tape (65)

Herbicides used by Australian forces

Australian troops may have also been exposed to herbicides spruyed for perimeter vegetation control around the Australian camps. The cnemicals used were on the whole obtained commercially from within Australia and included GRAMMOXONE (paraquat) REGLONE (diquat), TORDON 50D (picloram/2,4-D) and HYVAR (promacil). The annual usage in Vietnam in the years 1968 to 1971 was of the order of (6):

9,000 liters of diquat 1,600 liters of TORDON 500 4,000 kg bromacil

Commencing November 1967 a field investigation was conducted under scientific supervision to establish the methodology for disseminating these herbicides. Subsequent to toxic effects being found in operators breakdown of mucous membranes, nose pleeds, ulceration of lips and conjunctivitis - the use of DMSO* was discontinued and strict procedures for handling were recommended (31).

In addition the Department of Defense "accords a fairly high degree of probability" that the Australia Task Force procurred and used 1,000 gallons of Agent Blue (cacodylic acid) obtained from local sources (6).

 DMS9 is a chamical which accelerates the uptake of herbicide into plants, and unfortunately has the same effect for humans.

Non Herbicide Exposures

Further to the heroicides dissemminated by the U.S. forces, the Australian troops may have come in contact with Malathion sprayed from specially prepared C-123 planes or "bug-birds". The Malathion was selected for malarial mosquite control on advice from the World Health Organization. Unlike the herbicides which were sprayed in "remote" areas the Malathion was sprayed "indiscriminately" over populated areas, "even whole towns" (A.L. Young, private communication). These aircraft routinely sprayed insecticide adjacent to military and civilian installations, as well as in areas where military operations were in progress or about to commence (4)

Medical treatments are also of interest, in particular (1) antimalarial drugs including the experimental drug Dapsone which was used between 1969 and 1970 and withdrawn after adverse side effects and (2) innoculations for Plague which too had adverse side effects but remained in use.

Summary of possible chemical exposures in Vietnam

Thus the chemicals which are of interest to the Australian Veterans Herbicide study are:

1. Agents used by U.S. forces

- (a) Orange
- (b) White
- (c) Blue
- (d) Malathion;

2. "Agents" used by Australian forces

(a) Grammoxone

- (b) Regione
- (c) Hyvar
- [(d) Agent Blue]
 - (e) Insecticides;

3. Australian Medical Treatments

(a) Antimalarials

(b) Plague innoculations.

Modelling exposure

The object of the Veterans Herbicide Study is to explore the causal effects of herbicide exposure in Vietnam with regard to possible adverse health outcome in Australian Vietnam Veterans.

The hypothesis that a certain herbicide (or even combinations of chemicals) could cause the undesirable health effect can only be demonstrated by being consistent with the current knowledge of the chemical(s) biological action. Secondly to validate the supposition a dose-response relationship must be shown i.e. The health effect should increase with increasing exposure.

Any attempt to determine the 'dose' or exposure of military personnel must be predicted on events that occurred at least ten years ago. Since there was no sampling program associated with the handling or dissemination of the heroicides in South Vietnam, a quantitative determination of exposure in terms of actual dose can only be subject to speculation (4). However, it is still possible to determine "relative" exposure levels.

For the "Agents" of greatest concern, namely Orange, White and Blue, it is true to say that exposure did not include all Australian servicemen. Moreover, within the military population at risk, the range in magnitude of exposure must have been great. The range is so great that it is plausible that the possible errors in predicting this "relative" exposure may be less than the range itself.

Data

To predict exposure levels with certainty it is necessary to have a minimum of verifiable data available. To demonstrate a possible causal or 'legal' connection requires a higher standard of documented information.

Exposure to Malathion is a case which amplifies this point. No documented information regarding the "indiscriminate" spraying of this substance is available. It may be possible to show relationship between other highly correlated confounding factors, such as compated duty or season and presumed Malathion exposure. Without supplementary documentary evidence it is impossible to separate the effects of the selection criteria from the exposure.

A correlation between such "Malathion exposure" and health effects would be insufficient to prove the causal nature of exposure. There is no way that such an effect could be ascribed to the exposure to Malathion alone.

To obtain a presumed exposure level for Agents Orange, White and Blue the following sources of data are available:

 The so called "HERBS" computer tapes which document the herbicide spraying missions of United States fixed wing aircraft. [approximately 80% of total herbicide disseminated by United States and South Vietnam forces is documented on these tapes]. The information on tape includes: Start co-ordinates, finish co-ordinate, gallons of agent and type of agent. The spraying from helicopters is omitted - as is record of aerial spraying before 1965.

- 2. The Australian army has supplied the locations of approximately 70% of Australian Units [based on commander diary information]. This is the so called "CARO" data. Vital co-ordinate information is currently incomplete, but should be able to be obtained.
- 3. A comprehensive survey of all Army personnel in South Vietnam to be conducted by this study will include questions to fill in information gaps i.e. Report possible exposure to helicopter spray missions; unit postings (which are not included in "CARO" data); subjective information on exposure to handling herbicides, spraying from backpacks, trucks and boats, to aerial spraying and to areas that were recently sprayed. Questions allowing the assessment of the internal consistency of the sources of information are to be included.
- 4. Survey questions will include checks for accidental and occupational exposure to phenoxy harbicides, arsenicals, asbestos and other detrimental environmental agents outside the potential exposure in Vietnam.

Aerial Spraying

The exposure to the aerial application to these agents may be separated logically into four areas:

- a. <u>Spray drift</u> and concentrations in "jungle"* from aerial application. This concerns the fate of spray from the time the spray leaves the plane until spray particles impact on the jungle foliage, tree trunks and ground and to the herbicide distribution within the jungle ecosystem.
- b. <u>Environmental fate</u> in jungle and hence likely sources of contamination. Addresses the following areas:
 - i) volatalisation and revolatalisation
 - ii) photodecomposition and biodegredation of herbicide components
 - iii) redistribution of herbicide components within the jungle environment e.g. after leaf fall

iv) Bioaccumulation

* "jungle" is used to indicate all possible types of vegetation such as forest, savanna, mangrove, swamp and cultivated land.

c. Exposure modes:

i.e. exposure via dermal, alimentary and pulmonary routes including relative absorption values and likely sources of contamination via each route.

d. Exposure categories

i.e. use current data in the scientific literature to choose a priori meaningful exposure level categorisations.

a) Spray drift

There are two models which are proposed for spray drift calculation. They are not of necessity mutually exclusive and are as follows:

i) "Deterministic" model of spray fate. "The generalised model format is for a mass continuity equation that in principle provides a complete description of the trajectory and properties of an aerosol or heavy particulate cloud, from the time of cloud stabilization to the collection by downwind surfaces. The terms included in the generalised model must therefore specify the direction and rate of downwind cloud travel, the alongwind crosswind and vertical cloud dimensions of travel time and distance, the distribution of material within the cloud as a function of time and distance, and loss of material through gravitational settling, impaction or deposition on vegetation or other surfaces." (19) The model should also provide for the effects of variations in chemical and physical properties of the material contained in the spray cloud e.g. the volatility of components; the mode of release and source emission time; and in meteorological, micro-meteorological, terrain and vegetative factors.

Spray "drift" is used interchangably to describe two distinct processes. The first type of "drift" refers to the variation of the actual flightpath to the "HERBS" data and the second to the spreading of the spray cloud due to physical and meteorological conditions. The former could conceivably be tens of kilometres while the latter should be 1 kilometre at most.

Although it has been stressed that the pilots were able to lay spray swaths accurately and that drift "just did not occur" (A.L. Young private communication), [Herbicide]" mission commanders stated that drift was a common problem and could extend from 1 to 2 kilometers. One "Ranch Hand" commander said in several cases drift could be up to 10 km. (These instances were mountainous regions usually occupied by enemy forces) (18).

To reliably estimate the spray fate requires the following information.

1) <u>Actual fliphtpath</u>. The "HERBS" tapes give the positions of flightpath endpoints. Since all the fixed wing mission

preparation included aerial recommisance it may be assumed that the endpoints or at least the startpoint was reliably achieved. However it has been stated that the actual flightpath may have deviated markedly from a straight line (A.L. Young private communications) with terrain being a major factor. Furthermore, if a mission involved clearing jungle along a river bank or road, the straight line approximation would be grossly in error*.

- 2) Spray particle size distribution is a critical factor in determining drift potential, revolatilisation and particularly fate within the jungle canopy - drops smaller than 150um would pose a problem. If the spray is volatile, i.e. Orange, the larger droplets can vapourise to these dimensions, exaggerating the problem. The droplet size is highly dependent on viscosity, nozzle geometry, spray system pressure and aircraft speed. Incomplete data on particle size distribution is included in Table 4.
- TABLE 4
 Spray characteristics of C-123 Modular Internal Spray

 System. (4)
 [Spray material unknown]

Aircraft speed 130 Knots Aircraft altitude 150 ft (45 m) 1,000 gal (4,500 1) Tank volume 3.5-4 min Spray time Particle size: (percentage by volume) 1000 1.9% 100-500u 76.2% 500 21.9% 87% impacted within 1 min 13% drifted or volatilized Mean particle volume 0.6lul

. 1

 The committee on Effects of Herbicides in Vietnam (17) found several instances where defoliation missions were more than 8km from the nominated path. The problem of volatility would also affect the water soluble Agents Blue and White which were sprayed in a concentrated form. Experience in agriculture has shown that it is possible for the water to vapourise from spray particles leaving a dust of the concentrate which impacts with extreme unreliability (70). The effect varies inversely with droplet size. The water solubility of these Agents mean that they have a vastly different environmental fate if it rained within 6 hours of application.

3) <u>Micro-meterology</u>. The deposition and/or drift of a spray cloud is highly dependent on the <u>local</u> meterological conditions. Such factor as terrain, jungle surface and time of day dictate local wind direction, thermals and inversions which are impressed upon the larger scale weather patterns. Fortunately jungle provides micrometerological patterns which are stable over large areas so reliable predictions are possible given the factors of terrain; jungle surface, time of day and weather.

A factor which interacts considerably with micro-meteorological factors to produce drift is aircraft spray height - it must be stressed that, although highly dedicated, the US pilots were operating under combat conditions, in many cases over difficult terrain so that the value of 150ft (45m) must be treated as a nominal altitude only.

Conclusions

The overwhelming problem yet to be faced is that of the validity of this model. Agricultural experience (70) has shown the inadequacies, even disasters, of models of spray behaviour in well controlled situations. The variety of specialised models available and the controversy over their validity (8), (9), (19), (70), (71) illustrates the potential problems.

Furthermore the available models concern the application of dilute solutions (of the order of 1 in 100) applied over an even crop surface by single light plane from an altitude of 3 meters versus the situation in Vietnam where a concentrated solution was applied over a rough jungle surface by a formation of cargo planes, flying at a nominal 45 meters. The utility of such models to the Vietnam situation could only be classed as fortuitous.

In addition volatile esters "were requested [and used] in order to achieve more uniform coverage within a forest canopy"(66). Thus the volatalisation from particles within the sp ay cloud and from herbicide on leaf surfaces must be included in any model of spray fate and/or exposure.

It is obvious that there are many problems to be addressed before the deterministic model would be a viable proposition. Validity could only be assessed by a careful re-enactment of the Vicinamese spraying operations under a variety of operational and weather conditions.

ii) Statistical Model

The requirements of the "deterministic" model for hard data may not be fulfilled from the distance of time so it is suggested that a simpler "statistical" model of spray fate be used.

It will be assumed that the planes started from the "HERBS" startpoint and headed in the direction of the endpoint. The variance of the probability distribution function of the actual flightpath is assumed to increase with increasing distance from the startpoint. The "actual" endpoint is distributed at a mean distance of 14 km from the startpoint.

The percolation and vertical distribution of spray within the jungle is more complex. The "deterministic" model would be of great benefit in calculating this distribution. The most satisfactory method would be to assign various fractions of the spray cloud to the sections of interest in the jungle ecosystem i.e. soil and lower canopy.

'The spray swath distribution function is derived assuming the flightpath is known. The major factor affecting variance of this distribution function being the number of aircraft and the terrain.

The position of the troops will be treated as a two dimensional gaussian distribution centered on the "CARO" data co-ordinate. The variance will include such factors as co-ordinate accuracy and whether the troops were on patrol.

The time effect is included in a simple exponential model of herbicide component decay choosing appropriate decay rates from the scientific literature. The effect of vegetation cover protection and exposure modes is included as a multiplicative factor. Considering the simplifications so far, it is proposed that a simple cumulative model of exposure be used, giving relative exposure days as an output. (For the full mathematical treatment see Appendix III.)

Comments

The relativity of unrelated modes of exposure poses scientific problems which will take at least 6 man months to treat. References (5), (22), (26), (40), (41), (42), (50), (58) and experience in Australia with council workers spraying 2,4,5-T coupled with U.S. Air Force documents (currently requested) concerning calibration and spray simulation will enable a reasonable connection to be obtained.

The latter documents will also provide a more accurate basis for the numerical values proposed in Appendix III.

The work of Isensee (36) has shown that bioaccumulation (1000-6000 x accumulation) of dioxin contained in contaminated silt is possible by aduatic organisms. Considering the volume of Agent Orange (the source of dioxin) which was distributed over the Rung Sat fishing region it is highly probable that seafood was a source of dioxin contamination - the relative amounts and significance is highly cocculative. For the purposes of regression analysis on health effects it is hoped that this background exposure is no a significant fraction of the total exposure.

Recommendations

- Run modified "HOPPS" program using simple assumptions to estimate size of exposed group.
- Maintain liason with Australian and U.S. experts in the fields of Pesticides.
- 3. Continue collecting relevant articles from World literature.
- 4. Develop models for
 - (a) Spray drift
 - (b) Environmental fate of herbicides
 - (c) Exposure modes
 - (d) Exposure categories.
- 5. That the models of drift and environmental fate be tested using simulants to assess likely validity of theoretical predictions ---of drift and foliage penetration under conditions similar to those in South Vietnam.
- The proposed models should be subject to extensive scientific peer review

REFERENCES

- 1. <u>Comments by Dow Chemical Company on presentation made by Dr. T.D.</u> <u>Sterling</u> Royal Commission - Herbicides and Pesticides Vancouver 1974 1975
- 2. <u>Report of the Consultative Council on congenital abnormalities in the</u> <u>Yarram District</u> Dept. of Primary Industry Canberra 1978
- 3. <u>Principles and Methods for evaluating the toxicity of chemicals.</u> Part <u>1</u> Environmental Health Criteria 6 WHO 1978
- 4. <u>Criteria for Cetermining Exposure Levels of Military Personnel to Dioxin</u> and Heroicide Orange during the Vietnam War (draft) USAF 1980
- 5. Advisory Committee on Pesticides Further Review of the Safety for use in the U.K. of the Herbicide 2,4,5,-1 - 1980
- 6. <u>Pesticides used in Vietnam Hostilities and their use in Australian</u> <u>Agriculture: Comparitive Study</u> (draft) Environmental Health (Aust. Dept. Health) 1980
- Anon <u>Report on the Aerial use of Phenoxy Herbicides</u> Department of Fcod and Agriculture California 1978
- 6. Bache D.H., Sayer W.J.D. <u>Transport of Aerial Spray, I. A model of Aerial Dispersion</u> Agric. Meterol. 15 pp 257-271 1975
- 9. Bache D.H., Uk S. <u>Transport of Aerial Soray</u>, II. <u>Transport within a</u> <u>crop canopy</u> Agric. Meterol. 15 pp 371-377 1975
- 10. Barnes J.M. Assessing Hazards from prolonged and repeated exposure to low doses of toxic substances Br. Med. Bull, 31 pp 195-200 1975
- 11. Bartleson F.D., Harrison D.D., Morgan J.D. Field Studies of wildlife exposed to TCDD contaminated Soils AFATL-TR-75-49 1975
- 12. Baur J.R., Bovey R.W., McCall H.G. <u>Thermal and Ultraviolet loss of</u> Herbicides Arch. Environ. Contam. Toxicol 1 pp 289-302 1973
- 13. Böhm H.H., Müller H. Model Studies on the Accumulation of Herbicides by Microalgae Naturwissensnaften 63 p296 1976
- 14. Bovey R.W., Young A.L. The Science of 2,4,5,-T and Associated Phenoxy Herbicides Wiley 1980
- 15. Byast T.H., Hance R.J. Degredation of 2.4,5,-T by South Vietnamese Soils incubated in the Laboratory - 197?
- 16. Cocucci S. et al Absorption and Translocation of tetrachlorodipenzo-p dioxin by plants from polluted soil Experientia 35 pp482-484 1979
- Committee on the Effects of Herbicides in Vietnam <u>The Effects of</u> <u>Herbicides in South Vietnam Part A</u> - Summary and Conclusions National Academy of Sciences 1974

- 18. Comptroller General U.S. Ground Troops in South Vietnam were in areas sprayed with Herbicide Orange U.S. General Accounting Office 1979
- 19. Cramer H.E., Boyle D.G. <u>The Micrometerology and physics of spray</u> particle behaviour - -
- 20. Crosby D.G. <u>Conquering the Monster</u> -- The Photochemical Destruction of <u>Chlorodioxins</u> 174th National Meeting of American Chemical Society 1977 (See Report on Aerial use ...)
- 21. Crosby D.G., Wong A.S. Environmental Degredation of 2,3,7,8-Tetrachlorodibenzo-p-dioxin (TCDD) Science 195 pp 1337-1338 1977
- 22. Dhar M.M., Tandon J.S., Sircar K.P. Absorption and Excretion of <u>2,4,5-Trichlorophenoxy Acetic Acid in Man</u> Arch. int. Pharmacodyn. 210 pp 250-255 1974
- 23. Dodge J.M. The Phenoxy Herbicides A Summary 1977
- 24. Donaldson T.W., Irvine F.N. <u>2,4,5-T Residues in Blackberry Fruit</u> 7th Asian Weed Science Society Conf. 1979
- 25. Farwell S.O., Robinson E., Powell W.J., Adams D.F. Survey of airbourne 2,4-D in South Central Washington J. Air. Pollut. Contam. 26 pp 224-30 1976
- 26. Feldman R.J., Haibach H.L. <u>Percutaneous Penetration of some Pesticides</u> and Herbicides in Man Tox. Appl. Pnarm. 28 pp 125-132 1974
- 27. Gebefügi I., Baumann R., Korte F. Photchemischer Abbeu von 2,3,7,8 (TCDD) unter simulierten Unweltbedingungen Naturiwissenschalften 64 pp 486-487 1977
- 28. Gehring P.J. et al The Fate of 2.4.5-T Following Oral Administration to Man Tox. Appl. Pnarm. 26 pp 352-361 1973
- 29. Hance R.J. <u>Herbicide persistence and breakdown in soil in the long</u> <u>term</u> Proc. Assoc. App. Biol. -
- 30. Hiles R.A. and Bruce R.D. 2,3,7,8-Tetrachlorodibenzo-o-dioxin elimination in the rat: First order or zero order? Cosmet. Toxicol. 14 pp 599-600 1976
- 31. Holt E.S. (Major) <u>A Report of the spraving of Herbicides at 1st</u> <u>Australian Task force, Vietnam</u> A.A.U.R.G. Report 2/68 1968
- 32. Hook J.B., Cardona R. Osborn J.L., Bailie M.D. The Renal Handling of 2,4,5,-T in the Dog Cosmet. Toxicol. 14 pp 19-23 1976
- 33. IARC Monographs Vol. 2 <u>Some inorganic and organometalic compounds</u> IARC Lyon 1973
- 34. IARC Monographs Vol. 15 Some Funigents, the Herbicides 2,4,-D and 2,4,5,-T, Chlorenated Dibanzedioxins and Miscellaneous Industrial Chemicals IARC Lyon 1977

- 35. IARC Monographs Vol. 23 Some Metals and Metallic Compounds IARC Lyon 1980
- 36. Isensee A.R. <u>Bioaccumulation of 2,3,7,8 (TCDD)</u> in 'Chlorinated Phenoxy Acids and their Dioxins' Ramel (ed) 1978
- 37. Isensee A.R., Jones G.E. <u>Absorption and Translocation of Root and</u> Foliage Applied 2,4-Dichlorophenol, 2.7 - Dichlorodibenzo-p-dioxin, and 2,3,7,8 TCDD J. Agr. Food Chem. 19 pp 1210-1214 1971
- 38. Kimbrough R.D. (eu) <u>Halogenated Bichenyls, Naphthalenes, Dibenzodioxins</u> and related products Elsevier North Holland 1980
- 39. Kirkwood R.D. Plant target areas and methods of attacking them Aerial Application of Pesticides 2 Cranfield 1980
- 40. Kolmodin-Hedman B, Erne K and Akerblom M. Field Application of phenoxy <u>herbicides</u> in Field Worker Exposure during Pesticide Application co Tordoir 1979
- 41. Lavy T.L. <u>Measurement of 2,4,5-T exposure of forest workers</u> National Forest Products Associaton 1978
- 42. Leng M.L. <u>Realistic Evaluation of Human Exposure from application of</u> 2,4,5-T sprays Dow Chemical Company 1978
- 43. McNulty W.P. Toxicity of 2,3,7,8 Tetrachlorodibenzo-p-dioxin for Rhesus Monkeys: Brief Report Bull. Environ. Contain lox 18 pp 108-109 1977
- 44. Nash R.G., Beall M.L. Fate of Silvex, 2,4,-D and 2,3,7,8, TCDD in a microagroecosystem champer ABS PAP AM. CHEM SUC. 175 p57 1978
- 45. Nash R.G., Beall M.L. <u>Distribution of Silvex, 2,4,-D and TCDD Applied</u> to Turf in Chambers and Field Plots J. Agric. Chem. 28 pp 514-623 1980
- 46. Office of the President <u>Report on 2,4,5-T</u> A report of the panel on Herbicides of the President's Science Advisory Committee. C.M. McLeod Chairman. Office of Science and Technology
- 47. Poland A., Glover E., Kende A.S. Stereospecific, High Affinity Binding of 2,3,7,8 - Tetrachlorodibenzo-n-dioxin by Hepatic Cytosol 3. Biol Chem 251 pp 4936-4946 1976
- 48. Poland A., Kende A. 2,3,7.8-Tetrachloredibenzo-p-dioxin: environmental contaminant and molecular probe Fed. Proc. 35 pp 2404-2411 1976
- 49. Poland A., Kende A. The Genetic Expression of AHH Activity: Evidence for receptor mutation in nouresponsive mice Origins of Human Cancer Cold Spring Harvor 1977
- 50. Ramsey J.C., Lavy T.L. and Braun W.H. Exposure of Forest Warkers to 2,4,5-T: Calculated Dase Levels Dow Chemical Company 1979
- 51. Reggiani G. Estimation of the 1000 toxic potential in the light of the Severe accident 20ch Cong. E. Soc. Toxicol (Berlin) 1978

-16--

- 52. Rose J.Q. et al The Fate of 2,3,7,8 Tetrachlorodihenzo-p-dioxin following single and repeated Oral Doses to the dat Tox. Appl. Pharm. 36 pp 209-226 1976
- 53. Schultz D.P., Harman P.D. <u>Residues of 2,4,-D in Pond Waters, Mud, and</u> Fish 1971 Pest. Mon. J. 9 pp 173-179 1974
- 54. Simpson G.R. <u>Aerial Spraying Safe Use of Pesticides on Cotton Crops</u> Health Commission of N.S.W. 1979
- 55. Sirons G.J., Frank R.F., Dell R.M. <u>Picloram Residues in Sprayed</u> <u>Macdonald Cartier Freeway Right of Way</u> Bull Environ. Contam. Tox. 18 pp 526-533 1977
- 56. Stevens T.S., DiPasquale L.C., Farmer J.D. <u>Acute Inhalation Toxicology</u> of the Technical Grade Organoarsenical Herbicides, Cacooylic Acid and <u>Disodium Methanearsonic Acid</u> Bull. Environ. Contam. Tox. 21 pp 304-311 1979
- 57. Stewart W. <u>A Retrospective Study of Agent Orange and Cancer Among</u> <u>Vietnam Veterans (Draft)</u> US Veterans Association 1979
- 58. Tordoir W.F., Van Heemstra (ed) T. <u>Field Worker Exposure during</u> <u>Pesticide Application</u> Elsevier North Holland 1980
- 59. Torstensson N.T.L. <u>Degredation of 2,4-D and MCPA in Soils of low pH</u> Env. Qual. Safe. (Supp) 3 pp 262-5 1975
- 60. Walsh L.M. et al Occurrance and Distribution of Arsenic in Soils and Plants Environ. Health Pers. 19 pp 67-71 1977
- 61. Ward C.T., Matsumura F. Fate of 2,3,78 (TCDD) in a Model Aquatic Environment Arch. Environ. Contam. Tox. 7 pp 349-357 1978
- 62. Wauchope R.D., McWhorter C.G. Arsenic Residues in Soybean Seed From Simulated MSMA Spray Drift Bull. Environ. Contam. Tox. 17 pp 165-167 1977
- 63. Weakley B.S. <u>How dangerous is sodium cacodylate</u>? J. Micros. 109 pp 249-251 1977
- 64. Woolson E.A. Fate of Arsenicals in Different Environmental Substrates Environ. Health Pers. 19 pp 73-81. 1977
- 65. Young A.L. <u>Use of Herbicides in South Vietnam 1961-1971</u> Educational Conference on Herbicide Orange, Silver Springs Maryland 1980
- 66. Young A.L., Calcagni J.A., Thalken C.E., Tremblay J.W. The Toxicology, Environmental Fate, and Human risk of Herbicide Orange and its associated Dioxin OcHL TR-78-92 1978
- 67. Young A.L., Thalken C.E., Arnold E.L., Cupello J.M., Cockerham L.G., Fate of 2,3,7,8 (TCDD) in the Environment: Summary and Decontamination Recommendations USAFA-TR-76-18 1976

- 68. Young A.L., Wolfe W.H. Criteria for estimating exposure levels of military personnel to Dioxin and herbicide Orange during the Viecoun War Position Paper submitted by US COD to US VACC 12 Dec 1979
- 69. Zepp R.G., Wolfe N.L., Baughman G.L., Gordon J.A. <u>Chemical and</u> <u>Photochemical Alteration of 2,4-D Esters in the Aquatic Environment</u> Southeast Env. Res. Lab. U.S. E.P.A. 1975
- 70. Casimir M., Watt J.W. <u>Aerial Spray Application Against Insects Pests</u> AG Bulletin. Department of Agriculture NSW 1979
- 71. Cranfield Institute of Technology College of Aeronautics. <u>Aerial</u> <u>Application of Pesticides</u>. Vol. I-II, Short Course, 1980.

APPENDIX I.

Comments on Recommendations

- (a) Mr James Watt, Research & Development Officer (Bayer 2. Australia), 666-9841
 - field trials/acrial spraying (mathematical models/literature)
 - (b) Mr Jack Snelson, Pesticides Co-ordinator for Commonwealth Department of Primary Industry (062) 72-3933
 - most complete source of world literature concerning pesticides available in Australia
 - (c) Mr Brad Brett, Australian Veterinary Chemical Association (AVCA), 8th Figor, 60 York Street (290-0700) - good source of literature

 - excellent contacts in private and public sectors
 - (d) Dr "Dick" Albanez
 - statistics
 - theoretical models of spray drift
 - exposure (of Ranch Hand personnel).
- Jack Snelson is an excellent source 3. (a)
 - (b) C.I.H. library is most helpful in obtaining material once the reference is found
 - (c) Commonwealth Health library, Canberra has access to the Dialog database which includes Chemical Abstracts and Science Citation Index. The latter is the most useful source for (i) optaining complete list of material published by a given author in given years (ii) obtaining a. -complete list of all books/articles which cite a given work. Relevant authors are:

Alan Poland -	-	enzyme induction
D.G. Crosby -	-	heroicide degrodation
G. Reggiani ·	-	Seveso/dioxin long term effects.
H.E. Cramer -	-	Spray drift

- (d) The Medlars/Medline database has already been searched and printouts are filed. (This database is limited because it excludes articles without a direct medical context.)
- (e) Obtain as much information as possible concerning American experiences with their surveys via Dick Albanez and Bill Wolfe - especially information which Al Young may have, and the report by Steven Meeks dealing with the herbicide spray mission simulations done in Florida by USAF.

APPENDIX II

References yet to be obtained

- Anonymous, 1974. Disposition of Orange Herbicide by incineration. Final Environmental Statement. Department of the Air Force, Washington, D.C. 737 p.
- Bethel, J.S., Turnbull, K.J., Briggs, D. and Flores, J., 1975. Military defoliation of Vietnam forests. American Forests, 81(1):26-30, 56-61.
- Brown, J.W., 1962. <u>Vegetational spray tests in South Vietnam</u>. U.S. Army Chemical Corps Biological Laboratories, Fort Detrick, Frederick, Maryland. 119 p. Available from the Defense Documentation Center, Defense Logistics Agency, Cameron Station, Alexandria, Virginia, DDC Number AD 476961.
- Carrier, J.M., 1974. The location of herbicide missions and <u>Hickey's Informants in South Vietnam</u>. The Effects of Herbicides in South Vietnam. Part B. Working Papers. National Academy of Science, Washington, D.C. 15 p.
- Coates, J.H., Sharpe, L.M. and Pollack, H., 1962. The present status of chemical control of vegetation in relation to military needs. Technical Notes 62-68. Institute for Defense Analyses, Department of Defense, Wasnington, D.C. 30 p.
- Craig, D.A., 1975. Use of Herbicides in Southeast Asia. Historical Report. San Antonio Air Legistics Center, Directorate of Energy Management, Kelly AFB, Texas. 58 p.
- Darrow, R.A., 1973. Foliage characteristics and defoliation/nerpicidal responses in a lhailand Forest. Weed Sci. Soc. Am. Apstr. 66, pp. 29-30.
- Darrow, R.A., Irish, K.R. and Minarik, C.E., 1969. <u>Herbicides Used</u> <u>in Southeast Asia</u>. Technical Report SAOQ-TR-69-11078. Directorate of Air Force Aerospace Fuels, Kelly AFB, Texas. 60 p.
- Darrow, R.A., Truchelut, G.B. and Bartlett, C.M., 1966. <u>OCONUS</u>
 <u>defoliation test program</u>. Technical Report 79. Crops
 Department, Biological Sciences Laboratory, U.S. Army
 Biological Center, Fort Detrick, Frederick, Maryland. 216 p.
- Demaree, K.D. and Creager, R.A., 1968. <u>Defoliation tests in 1966 at</u> <u>Base Gauetown, New Brunswick, Canada</u>. Technical Memorandum 141. Department of the Army, Fort Detrick, Frederick, Maryland.
- Fee, D.C., Hughes, B.M., Taylor, M.L., Tiernan, T.O. and Hill, C.E., 1975. Analytical Methodolony for Herbicide Orange. Vol. II. Determination of Origin of USAF stocks. Technical Report ARL-75-0110. Aerospace Research Laboratories, Wright-Patterson AFB, Ohio. 30 p.

- Grover R.J. <u>Relative Velocities of ester & amine formulations of</u> 2,4-D Weed Sci. 24: 26-28
- Grover R.J., Maybank J. and Yoshida K. 1972 <u>Droplet and vapour drift</u> from butyl ester and dimethylamine salt of 2,4-D Weed Sci 20: 320-324
- Harrigan, E.T., 1970. <u>Calibration Test of the UC-123K/A/A45Y-1 Spray</u> System. Technical Report ADTC-TR-/U-36. Armament Development and Test Center, Eglin AF8, Florida. 160 p.
- Hughes, B.M., Fee, D.C., Taylor, M.L., Tiernan, T.O., Hill, C.E. and Wu, R.L.C., 1975. <u>Analytical Methodology for Heroicide Orange</u>. Vol. I. Determination of Chemical Composition. Technical Report ARL-75-0110. Aerospace Research Laboratories, Wright-Patterson AFB, Ohio. 357 p.
- Hurtt, W. and Darrow, R.A., 1968. <u>Biological effectiveness of Stull</u> <u>Bifluid and Orange</u>. Technical Report AFATL-IR-68-122. Air Force Armament Laboratory, Eglin AFB, Florida. 31 p.
- Irish, K.R., Darrow, R.A. and Minarik, C.E., 1969. Information manual for vegetation control in Southeast Asia. Micl. Public. 33. Department of the Army, Fort Detrick, Frederick, Maryland. 71 p.
- Kearney, P.C., Woolson, E.A., Isensee & Helling, C.S., 1973. Tetrachlorodipenzodioxin in the Environment: Sources, Fate and Decontamination. Environ. Health Perspect. Exp. Issue No. 5, pp. 273-277.
- Klein, R.E. and Harrigan, E.T., 1969. <u>Comparison Test of Defoliants</u>. Technical Report ADTC-TR-69-30, Vol. I. Armament Development and Test Center, Eglin AFB, Florida. 356 p.
- McConnell, A.F., 1970. <u>Mission: RANCH HAND</u>. Air University Review, 21(2):89-94.
- Newton,, M., 1975. <u>Environmental impact of "Acent Orange" used in</u> <u>reforestation tests in Western Oregon</u>. Weed Sci. Soc. Am., Abstr. 144, 52 p.
- Tschirley, F.H., 1968. <u>Response of tronical and subtropical woody</u> <u>plants to chemical treatments</u>. Research Report CR-13-67. Agricultural Research Services, U.S. Department of Agriculture, Washington, D.C. 197 p.
- Westing, A.H., 1976. <u>Ecological consequences of the second</u> <u>Indochina War</u>. Stocknolm International Peace Research Institute. Almgrist and Wiksel Internation, Stockholm, Sweden. 119 p.

APPENDIX III

Statistical model

To be tabled at meeting.

SECTION 3

Revised Plans and Estimates for the Study

During January 1981, three sets of plans for the study were prepared in conjunction with Professor MacLennan, Dr. Byth and Ms. Rose. These plans (copies of which are attached) addressed the Investigation Programme at three levels:

- Overall Strategic Plan
- . 1 Year Plan (1981)
- . Plan for the Pilot Survey (to June 1981)

Since these plans were prepared, more detailed ones have been compiled in each of the main disciplinary areas of the study. We are currently monitoring progress against these plans on a weekly basis.

We look forward to the opportunity to give a presentation of the current plan and on progress.

11

